Recreation Monitoring and Research in Finland

Tuija Sievänen Finnish Forest Research Institute

Nature & Sports EURO'Meet Liptovsky Mikulas, Slovakia 2.-4.10.2013



Visitor monitoring on state owned land

Visitor surveys and counting in national parks and recreation areas (1992 -> 2013, more than 50 in total)

Manual for visitor counting, 1997 (Horne, P. et al.) Manual for visitor surveys, 2001. (Erkkonen, J. & Sievänen, T.)



Kajala et al. 2007. Visitor monitoring in nature areas – a manual for the Nordic and Baltic countries. (www.naturvardsverket.se)

Visitor monitoring on state land by Metsähallitus

Systematic, harmonized methodology across whole country since 2000

Volume of visitation, continuously in most national parks and hiking areas

number of visits

Visitor information, standardized visitor survey questionnaire, once in 5 years in each park

- visitor profiles: visit motivation, socioeconomic information, area of residence etc.
- status of service satisfaction
- money spending

Metsähallitus established a visitor information database ASTA in 2006

Number of visits in national parks

Vuosi	National parks, total number	Total number of visits	Change per year, %
2012	37	2 087 300	0
2011	37	2 086 500	7
2010	35	1 958 500	1
2009	35	1 943 500	11
2008	35	1 755 500	11
2007	34	1 586 700	6
2006	34	1 493 000	6
2005	34	1 410 000	18,2
2004	34	1 153 900	2,7
2003	34	1 123 200	9,9

Applications of visitor information

- Management plans
- Local economic impacts information, updated annually
 - Use number of visits and visitor money spending information gained by visitor survey
 - In 2012, economic impacts of 37 national parks were 109,5 billion euros, 1412 man year of employment; one euro input makes10 euros in local economy
- Annual reporting of use and management includes and indicator of visitor satisfaction provided by visitor surveys

Examples of Visitor survey reports





Examples of Management Plans

Tammisaaren ja Hangon itäisen saariston hoito- ja käyttösuunnitelma



Ministratikalyon kurroma yaphayikanya: Sarja C 78

Macell Kythelilli, Pekka Sulkans, Tapani Rauhala ja Hannu Yšlinjäni

Pallas–Yllästunturin kansallispuiston reitistösuunnitelma 2011



Nietsähallituksen luonnomausjetujulkaisuja. Saga C 12

National Recreation Demand Inventory (LVVI)













National Recreation Demand Inventory (LVVI)

Population-based, random sampled survey

- Whole population 15-74 years
- Data collection with Statistics Finland

LVVI 1

- Combined telephone & postal questionnaire survey
- Data collection in 12 samples over 24 months
- Sample size 12 000, N=10 600
- Response rate 84 %/ 65 %

LVVI 2

- Combined web and mail survey
- Data collection in 6 samples over 24 months
- Sample size 24 000, N= 9000
- Respond rate 38 % (25 % by web)

National Recreation Demand Inventory (LVVI)

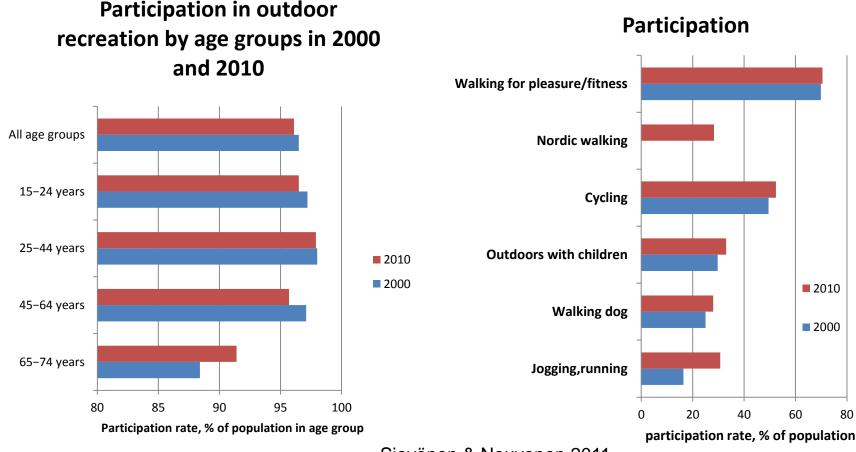
Products

- Outdoor recreation statistics, all Finland 2001, 2011
 - 62 tables
- Regional outdoor recreation statistics 2002, 2013
 - 15 regions

OUTDOOR RECREATION STATISTICS

www.metla.fi/metinfo/monikäyttö/lvvi, also in English

 Participation rate was 96,5 %, average number of occations was 2-3 times a week

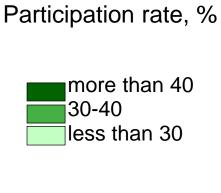


National Recreation Demand Inventory (LVVI 1 & 2)

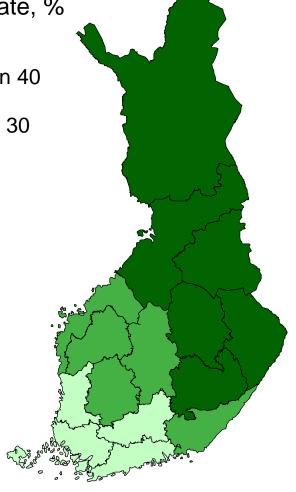
LVVI – specific research topics 2002-2013

- Profiles of recreationists; recreation behavior research
 - wild berry pickers; wild mushroom pickers; boaters; recreation home users
- Recreational use of state owned land
- Regional differences of recreational behavior among Finns
- Close-to home outdoor recreation and wellbeing and health benefits: access to nature related to perceived health
- Nature-based tourism (choice of nature trip destination, spending on nature trip)
- Climate change and outdoor recreation
- Foresight, prognosis and trends

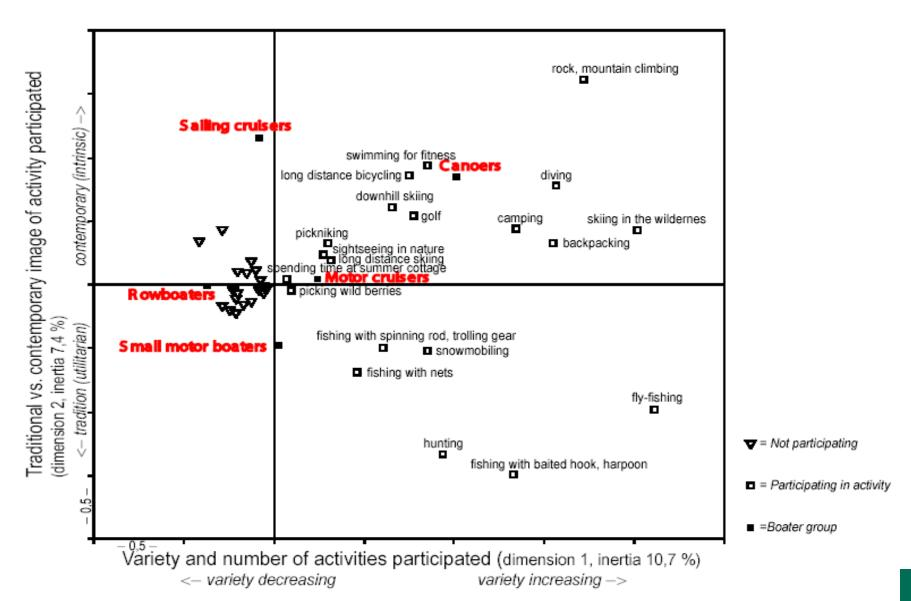
Regional differences in cross-country skiing



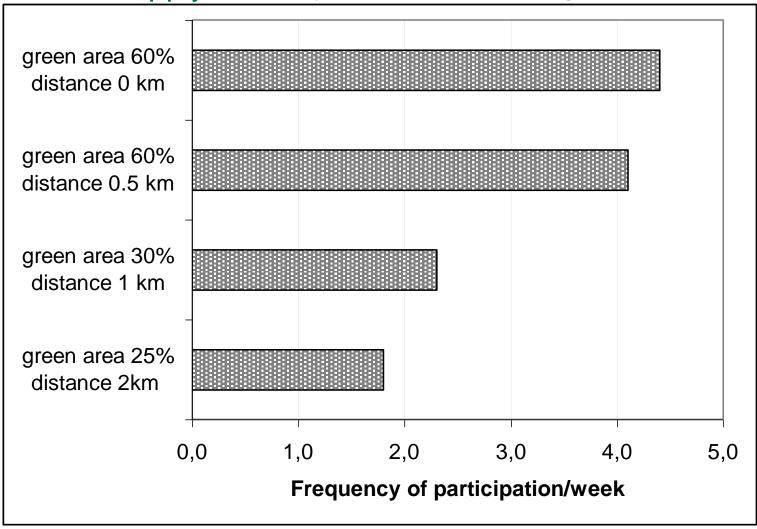




Multiple correspondence model of boaters and their recreation participation profiles

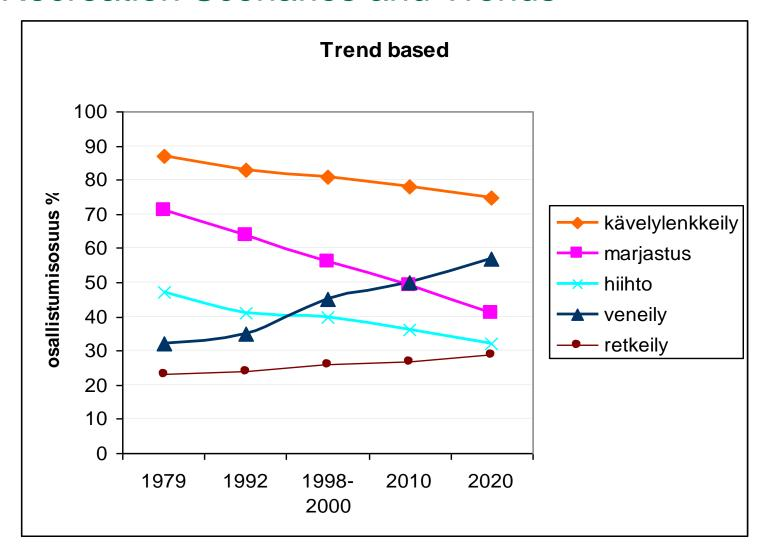


Close-to home visits in Helsinki: expected frequencies related to supply factors; results based on Logit -model

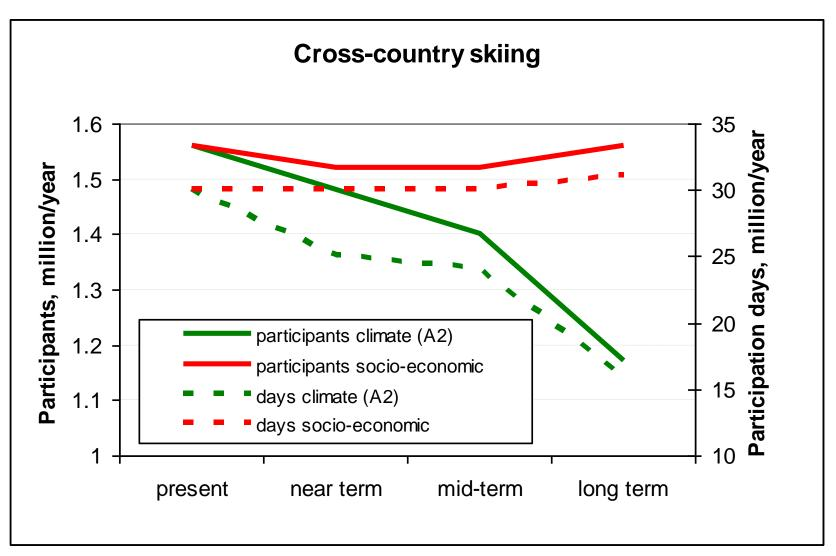


Neuvonen et al. 2007

Participation in outdoor receartion in future Recreation Scenarios and Trends

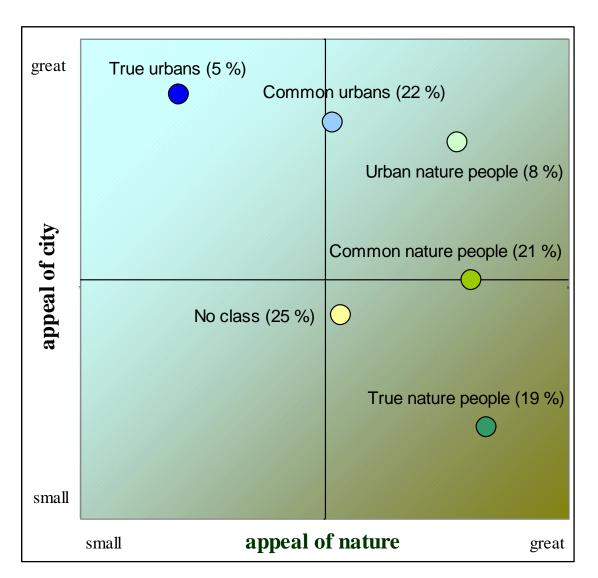


Scenarios of Cross-country Skiing and Changing Climate



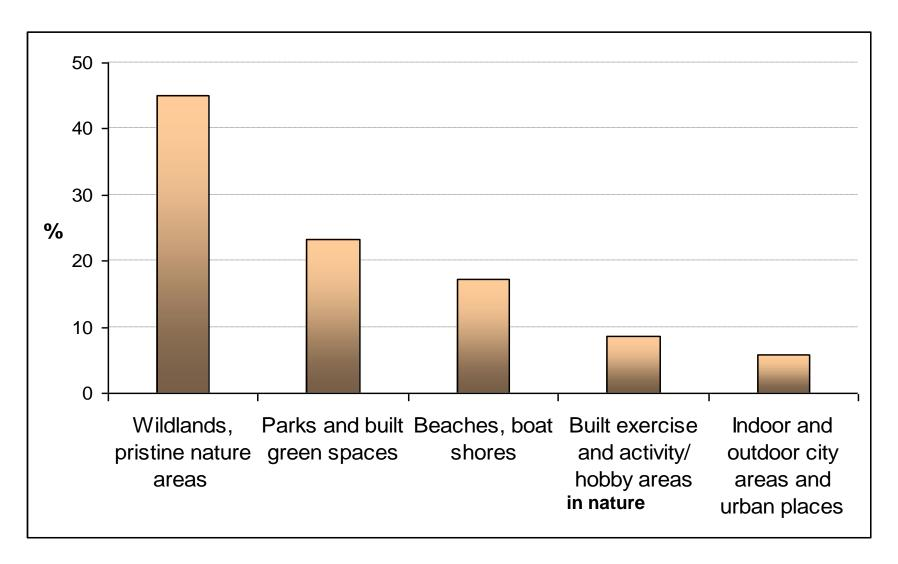
Sievänen et al. 2005

Classification of inhabitants in Helsinki & Tampere



Tyrväinen et al. 2008)

Favourite places in Helsinki and Tampere



Tyrväinen et al. 2008

Forests and wellbeing— Research Program (2008-2013) METLA



Future challenges

- Emerging research topics in coming years
 - Recreation in green areas and human health benefits -> indicators
 - Environmental changes; climate change, quality of water, timber harvesting, landscape quality and nature tourism
 - Recreation monitoring and indicators of sustainable development
- Challenges of financing
 - commitment for long-term monitoring programs
 - continuity of expert know-how



Thank You